#### How to Play


# I Need Thee Every Hour

#### Learn the 1<sup>st</sup> Line

**Step #1:** Learn the first line with your **right hand** only.



**Step #2:** Learn the first line with your **left hand** only.




**Step #3:** Learn the first line **right hand and left hand together**. Don't forget the F# in the right hand!



**Step #4: Learn the right hand chords.** To make this easier, you can think of them as intervals. You will notice that the first 7 chords are all 6ths, so when you move your fingers, just keep the same interval in your hand, just moving them up and down according to the music.



Step #5: Learn the left hand chords.




**Step #6:** Combine both hands together!




## Learn the 2<sup>nd</sup> Line

Step #1: Learn the second line with your right hand only.




**Step #2:** Learn the second line with your **left hand** only.



**Step #3:** Learn the first second **right hand and left hand together**. Don't forget the F# in the right hand!



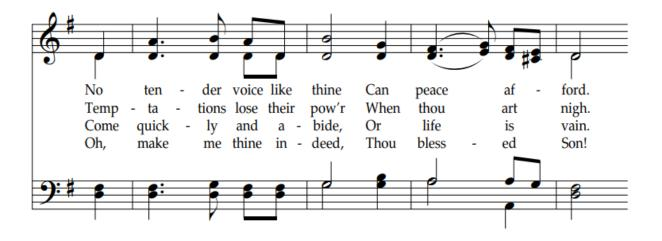
**Step #4: Learn the right hand chords.** To make this easier, you can think of them as intervals.



Step #5: Learn the left hand chords.



**Step #6: Combine both hands together!** 



## Learn the 3<sup>rd</sup> Line

**Step #1:** Learn the third line with your **right hand** only.




**Step #2:** Learn the third line with your **left hand** only.



**Step #3:** Learn the third line **right hand and left hand together**.



**Step #4: Learn the right hand chords.** To make this easier, you can think of them as intervals.



Step #5: Learn the left hand chords.



Step #6: Combine both hands together!



## Learn the 4<sup>th</sup> Line

**Step #1:** Learn the fourth line with your **right hand** only.




**Step #2:** Learn the fourth line with your **left hand** only.




**Step #3:** Learn the fourth line **right hand and left hand together**.




**Step #4: Learn the right hand chords.** To make this easier, you can think of them as intervals.



**Step #5: Learn the left hand chords.** 



Step #6: Combine both hands together!



Congratulations. Now you can combine all the lines together to play the whole song of *I Need Thee Every Hour*!